Pearl Meyer

2025 Banks of the Carolinas Compensation Survey

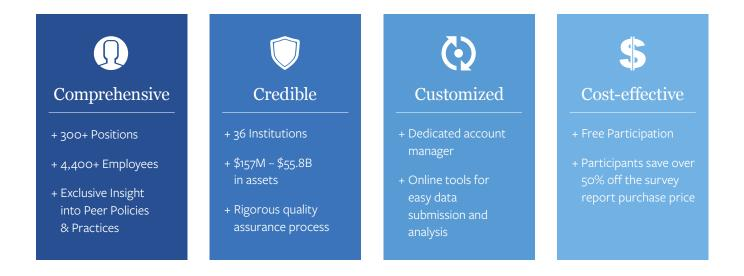
The Banks of the Carolinas Compensation Survey can help you attract and retain top talent.

Pearl Meyer



Pearl Meyer's Banks of the Carolinas Compensation Survey

The Banks of the Carolinas Banking Compensation Survey, was created exclusively for banks in North Carolina and South Carolina who were looking for the most up-to-date and accurate compensation data for this specific region. The report provides you with the most relevant benchmarking data to ensure your compensation mix is competitive enough to attract and retain the best talent.



The Banks of the Carolinas Compensation Survey provides you with a best-in-class compensation information solution, offering you a rare combination of accuracy and affordability. All elements of the employee pay package are collected and reported giving you the information needed to analyze your competitive position and compensation mix from a total compensation perspective.

Survey results validate your compensation strategy and enable you to:

- + Analyze compensation trends by asset size.
- + Understand what incentives are becoming more widespread.
- + Isolate key pieces of data based on your unique needs.

Comprehensive

You will be assigned a dedicated account manager to walk you through the survey submission process, making it easy to integrate and match your information to our database.

Our account managers have several years of survey experience, ensuring you receive the highest quality of guidance and confidentiality.

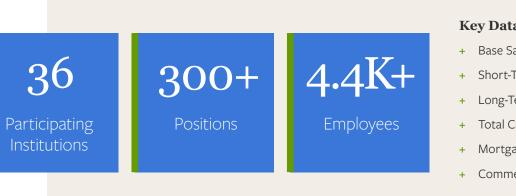
Exclusive Insight

The only inclusive source of insight into what your peers are doing:

- Short- and long-term incentive plan design ÷
- Starting hourly rates for Personal Bankers, Universal + Bankers, & Tellers
- Floating Teller pay practices +
- Bank & Teller Turnover rates +
- Salary Structure adjustment budgets +
- Merit increase budgets +
- Mortgage Originator average loan production + & compensation
- Commercial Loan Officer average loan production + & portfolio size

	Banking Compe											
	FINANCIAL/OPE	ATTOMAL DA	UTA .									
as of April 1, 2024:												
n millions (Example: 3' your institution's total tion: Whole number value of assets entered a	assets are \$500,300,000 please enter 600.3) dove. Please reenter number above in millions If numb	er in this box i	is incorrect.									
										-11		
cture of institution:												
	(50.4Q, NY54)											
blicly traded on a national exchange (e.g., Ni her (e.g., Privately [closely] Held, Bullatin Bo I other non-stock	ard, Pink Street)											
stitution have a holding company?												
										- 1		
					Barro	alarse Be	ograms					
					Dase a	alary re	oyrams					
	11. Salary Increases (the se	m of all	scheduk	ed increa	ses inch	rding m	rit, cost	of living	promol	ion and	market a	idjustments):
												Non-officers Nor exempt
				Exec	utives/Sr (officers	0	ficers	No	n-officers	Exempt	exempt
	2016 Actual (%) 2017 Budgeted (%)			-		-	-	-	-		-	_
	2017 Actual (%)						-	_				
	2018 Projected (%)					1		-				-
	and they											
	12. For Officers, are comper	sation in	ocreases	provide	d on:							
	C Anniversary Date			promot								
	C Common Date											
	13. In what month will your	2017 Co	mmon D	ate incre	ase for	Officers	be effect	live?				
	Please select one 💌											
	Prease select one											
	14. For Non-Officers, are co	npensat	ion incre	ases pr	ovided o	n:						
	C Anniversary Date											
	Common Date											
								effective	·			
Long Term Incentive Play	15. In what month will your	2017 Co	mmon D	ate incre	nase for	Non-Offi						
	15. In what month will your Please select one	2017 Co	mmon D	late incre	hase for	Non-Offi						
		2017 Co	mmon D	late incre	nase for	Non-Offi						
Program Characteristics Prequency of Long-Term Awards Annualy			1					1076		14%		
Program Characteristics Programy of Long Terrs Awards Annaly Sveg 2-3 Team One Time Gast		12%	19% 5%	12%	1376	Non-Offi Ph 23%	13%	100%	10% 11%	75 75	35	
Program Characteristics Programs of Long Term America Annualy Every 2-3 Team One Time Goant Other		12%	19%	125			10% 10%	100%		95 135 45	54% 35 115	
Program Characteristics Prepercy of Long-Term Amarks Annualy Every 2-9 Hats One Tree Grant Other Vesting Schedule 1005 vested 24 Boar		125 125 125	10% 10% 10%	125 4% 115	1378 1378 1375	89% 23% 8%	105	100%	45 105	4%	115	
Program Characteristics Progeney of Long-Tens Awards Averally Every 20 Years Cole Tim drawt Open Vesting Schudze 1005 vestio 2 Sear Cott vestio		10% 125 55 125 125 125	50% 195 55 195 195	125 4% 115 125 345	12% 12%	175 23%	105 105 305	71%	25 105 145 355	45 125 395	115	
Program Characteristics Preperty of Leng Teres Annola Avexady Every 2-3 FRAS One Time Gott One Gott	Please select one ¥	125 55 125 125 125 355 125	195 195 195 195 195 195 195	125 4% 115 125 125 245 295	1375 1375 1375 1375 4375 3375 1376	055 055 055 055 055	105	25%	4% 18% 14% 38% 18%	45 135 395 435 45	115 15 595 185 275	
Program Characteristics Preventy of Long Tens Associa Annaly Uwny 2-1 tens One True Goal One True Goal One Westing Stoneda Untry Vesting Down to Kassa Cell Vesting One True Status One of Vesting Association of the Cell One of	Flease select one	125 35 125 125 385 385 385 385 385 385	19% 19% 19% 19% 52% 14% 6.0	125 44 115 125 385 265	13% 13% 12% 13% 42% 35% 19% 44	175 23%	10% 10% 30% 31%		4% 105 105 105 305 305 105 42	45 135 385 435 45 40	115 25 595 185	
Program Characteristics Program of Clarg Term America Annaly Dors Tors - Dors - Tors - Dors Tors - Dors - Tors - Ora Tors - United States - Cort works - Law - Cort works - Law - Dors - Cort - States - Cort - Cort - States - Cort - Cort - States - Cort - States - Cort - Cort	Please select one 2	125 55 125 125 125 355 125	195 195 195 195 195 195 195	125 4% 115 125 125 245 295	1375 1375 1375 1375 4375 3375 1376	055 055 055 055 055	10% 10% 30% 31%	25%	4% 18% 14% 38% 18%	45 135 395 435 45	115 15 595 185 275	
Program Characteristics Program of Long Term Awards Annualy Down Term Awards Down Term Awards Down Term Awards Down Term Awards Down Cert Waltig Down Cert Waltig Down Cert Waltig Lower Awards of the air Protect Statistics Down Cert Waltig Lower Awards of the air Protect Statistics of the air Protect Statistics of the air Protect Statistics of the air Protect Statistics of the air Protect Statistics Protect Statistics of the air Protect Statistics Protect Statistics of the air Protect Statistics of the air Protect Statistics of the air Protect Statistics of the air Protect Statistics of the air Protect Statistics of the air Prote	Please select one 2	125 35 125 125 385 385 385 385 385 385	10% 15% 16% 16% 55% 16% 60 40	125 48 115 125 245 295 33	10% 10% 10% 40% 40% 40 52	8998 175 2375 2375 455 455 445	15% 15% 38% 31% 16%	20%	2% 10% 30% 30% 42 41	45 135 395 435 45 40 42	115 25 595 195 276 3.6	ľ
Program Characteristics Program of Long Term Assem Long 2-3 Yean Done The Long Term Assem Long 2-3 Yean Done The Long A Long Yean Long Yean Done The Long A Done Company A Long Yean Done Company A Long Yean Done Company A Long Yean Done Company A Long Yean Done Company A Long Yean Done Company A Long Yean A Long Yean Long Yean A Long Yean Long Yean L	Please select one 🗶	10% 125 125 125 385 385 385 165 3.0 4.1	19% 19% 19% 19% 19% 52% 14% 6.0	125 4% 115 125 125 245 295	13% 13% 12% 13% 42% 35% 19% 44	85 235 255 405 405 40 40 40 40	10% 10% 38% 31% 16%	25%	4% 105 105 105 305 305 105 42	45 135 385 435 45 40	115 15 595 185 275	ľ
Program Characteristics Program of Characteristi	Please select one 🗶	125 325 125 125 395 395 145 395 145 395 145 395 145 395 145 395 145 395 145 395 145 395 145 395 145 395 395 395 395 395 395 395 395 395 39	1975 1975 1975 1975 1975 1975 1975 1975	125 45 125 245 245 245 245 245 245 245 245 245 2	1375 1375 1375 1375 1375 1375 1375 1375	85% 23% 25% 45% 45% 44% 43 44.2% 53.5%	10% 10% 30% 31% 54% 3.5 44.2% 53.0%	28% 3.2 42.8% 37.5%	2% 105 145 305 105 42 41 23.3% 65.7%	45 135 395 435 45 40 42 42 32.05 60.05	11% 5% 5% 1% 2% 3.6 67.0% 42.1%	ľ
Program Characteristics Internet Characteristics Newsy Characteristics Core Characteristics C	Please select one 🗶	125 5% 125 125 125 125 125 125 125 125 125 125	1975 5% 1975 1975 1975 1975 1975 1975 1975 1975	125 4% 125 245 245 245 245 245 245 245 245 245 2	1375 1375 1375 1375 1375 1375 1375 1375	0% 0% 0% 40% 410 413 412% 53.0% 100.0% 53.0%	10% 10% 31% 31% 33% 33% 33% 46.2% 53.0% 100.0%	26% 3.2 42.6% 37.5% 100.0%	2% 105 145 30% 30% 10% 42 41 33.3% 66.7% 500.0% 500.0%	45 125 395 435 40 40 42 22.05 62.05 102.05 72.05	1175 575 595 1975 2776 3.6 67.95 42.15 100.075 100.075	ľ
Programs Characteristics. Programs of Long Tests Assess Association of Long Tests Assess Long 2-1 488 Long 2-1	Please select one 🗶	125 325 125 125 395 395 145 395 145 395 145 395 145 395 145 395 145 395 145 395 145 395 145 395 145 395 395 395 395 395 395 395 395 395 39	1975 1975 1975 1975 1975 1975 1975 1975	125 45 125 245 245 245 245 245 245 245 245 245 2	1375 1375 1375 1375 1375 1375 1375 1375	85% 23% 25% 45% 45% 44% 43 44.2% 53.5%	10% 10% 30% 31% 54% 3.5 44.2% 53.0%	28% 3.2 42.8% 37.5%	2% 105 145 305 105 42 41 23.3% 65.7%	45 135 395 435 45 40 42 42 32.05 60.05	11% 5% 5% 1% 2% 3.6 67.0% 42.1%	ľ
Programs Characteristics Programs of Long Ten America Normal Constructions Co	Please select one 🗶	10% 125 125 125 125 125 125 125 125 125 125	2015 255 195 195 195 195 195 195 195 195 195 1	125 75 125 125 295 295 295 295 295 295 295 295 295 2	10% 15% 15% 45% 35% 45 52 22.7% 77.3% 100.0% 20.0% 6.5%	875 875 875 845 845 845 845 845 845 845 845 855 85	1055 1055 385 315 345 335 46.2% 53.0% 100.0% 100.0% 0.0%	28% 3.2 42.8% 37.5% 500.0% 500.0% 0.0%	4% 1055 1455 30% 30% 42 41 33.3% 65.7% 500.2% 900.0% 42.1% 5.3%	45 135 395 435 45 40 42 22.0% 66.0% 102.0% 12.5% 0.0%	11% 2% 5% 2% 3.6 42.9% 42.1% 100.0% 100.0% 100.0%	ľ
Program Characteristics Preparation Characteristics Preparation Characteristics Annual An		2005 325 35 325 325 325 325 16 325 41 32,26 41 32,26 52,275 22,95	1975 1975 1475 1475 1475 1475 1475 1475 1475 14	12% 12% 15% 15% 24% 24% 3.8 162.4% 47.4% 1100.0% 44.4% 11.1% 11.1%	20% 137% 137% 137% 137% 137% 137% 137% 137	855 875 465 465 405 43 43 443 443 4428 53.85 50.05 50.05 50.05 50.05 50.05 50.05 50.05 50.05 50.05 50.05 50.05 50.05 50 50 50 50 50 50 50 50 50 50 50 50 5	1055 1055 3855 3155 3456 335 44,255 335 100,075 100,075 100,075 20,075 40,075	28% 3.2 42.5% 37.5% 100.0% 100.0% 20.0% 0.0%	4% 105 145 305 305 42 4.1 32,3% 66,7% 50,02% 42,1% 5,3% 5,3%	4% 13% 38% 43% 43% 42 22.0% 66.0% 102.0% 102.0% 12.5% 0.0% 22.0% 337.5%	11% 0% 0% 11% 21% 3.6 67.0% 42.1% 100.0% 100.0% 100.0% 10.0% 0.0%	Ĩ
Program Characteristics Present of using free states and a series of the series of the series of the series of the series of the series of the series of the series series of the series		1975 1975 1975 1975 1975 1975 1975 1975	1955 1955 1955 1955 1955 1955 1955 1955	125 36 125 375 295 295 295 295 205 205 102.05 100.05 10000000000	10% 10% 10% 10% 10% 40 52 22.7% 40 52 22.7% 100.0% 62% 62% 62% 62%	875 23% 25% 45% 45% 445 443 442% 53.5% 102.0% 60.3% 60.3% 60.3% 53.3% 53.3%	105% 105% 38% 315% 335 44.2% 53.8% 100.0% 100.0% 100.0% 20.0% 20.0%	28% 3.2 42.8% 37.5% 100.0% 20.0% 0.0% 0.0%	4% 105 305 305 42 41 223% 6675 50025 50025 50025 50025 50025 50025 50025 50025 50025 50025	45 125 385 425 425 42 42 42 42 42 42 42 42 42 505 5025 7205 7205 7205 7205 7205 7205	1175 575 695 1175 2075 3.6 67.95 42.15 100.075 100.075 100.075 100.075	ľ
Percent Characteristics Transmit And Star Strandomson Continues and Star Strandomson Continues and Star Continues and Star		000 125 55 125 125 125 125 125 125 125 125	1975 1975 1475 1475 1475 1475 1475 1475 1475 14	125 48 125 125 125 125 125 125 125 125 125 125	20% 137% 137% 137% 137% 137% 137% 137% 137	898 55 55 55 695 405 405 405 405 405 405 5025 5025 5025	1055 1055 3855 3155 3456 335 44,255 335 100,075 100,075 100,075 20,075 40,075	28% 3.2 42.5% 37.5% 100.0% 100.0% 20.0% 0.0%	4% 105 145 305 42 41 333% 657% 5002% 5002% 5002% 5002% 51% 51% 51% 51% 51%	4% 125 39% 45% 45% 40 42 12.0% 66.0% 100.0% 77.0% 12.5% 23.0% 23.0% 23.0% 23.0%	11% 0% 0% 11% 21% 3.6 67.0% 42.1% 100.0% 100.0% 100.0% 10.0% 0.0%	ľ
Process Characteristics Present day feasible and the second second second second Content and the second		905 85 105 105 105 105 105 105 105 105 105 10	40% 19% 19% 19% 50% 19% 60 40 40 40 40 40 40 50% 1020% 50% 1020% 1020% 1020%	**************************************	2000 105 105 205 205 205 205 205 205 205 205 205 2	**************************************	10% 10% 38% 31% 16% 33% 46.2% 53.8% 100.0% 0.0% 0.0% 0.0% 0.0%	26% 3.2 42.6% 37.5% 100.0% 20.0% 0.0% 0.0% 0.0%	4% 10% 14% 30% 42 41 32,3% 66,7% 500,0% 5,5% 5,5% 5,5% 5,5% 6,5% 5,5% 5,5% 5,5	4% 125 395 405 405 425 420 42 22.0% 66.0% 12.0% 12.0% 32.5% 22.0% 22.0% 12.5%	1175 0% 595 1975 276 3.6 67.95 62.95 62.95 100.075 100.075 100.075 100.075 0.075 0.075 0.075 0.075 0.075 0.075	ľ
Percent Characteristics Transmit And Star Strandomson Continues and Star Strandomson Continues and Star Continues and Star		000 125 55 125 125 125 125 125 125 125 125	1955 1955 1955 1955 1955 1955 1955 1955	125 48 125 125 125 125 125 125 125 125 125 125	10% 10% 10% 10% 10% 40 52 22.7% 40 52 22.7% 100.0% 62% 62% 62% 62%	898 55 55 55 695 405 405 405 405 405 405 5025 5025 5025	105% 105% 38% 315% 335 44.2% 53.8% 100.0% 100.0% 100.0% 20.0% 20.0%	28% 3.2 37.5% 37.5% 100.0% 20.0% 0.0% 0.0% 0.0%	4% 105 145 305 42 41 333% 657% 5002% 5002% 5002% 5002% 51% 51% 51% 51% 51%	4% 125 39% 45% 45% 40 42 12.0% 66.0% 100.0% 77.0% 12.5% 23.0% 23.0% 23.0% 23.0%	1175 575 695 1175 2076 3.6 67.95 42.15 100.075 100.075 100.075 100.075	ľ

Access to Detailed Data



Key Data Reported:

- Base Salary
- Short-Term Incentives
- Long-Term Incentives
- Total Cash/Target/Direct Compensation
- Mortgage Originator Compensation
- Commercial Loan Officer Compensation



Job Positions

Executive Management

Executive Chairman (Non-CEO) Chief Executive Officer Chief Operating Officer Chief Credit Officer Chief Financial Officer Chief Lending Officer Chief Revenue Officer Chief Banking Officer Top Regional Banking Executive Chief Marketing Officer Chief Administrative Officer General Counsel Chief Risk Officer Chief Human Resources Officer Top Audit Officer Chief Customer Experience Officer Chief Information Systems Officer Chief Accounting Officer Chief Compliance Officer Top Analytics Officer

Staff / Administration

Administrative Officer Assistant to President Corporate Secretary **Executive Secretary** Sr. Administrative Assistant Administrative Assistant General Clerk Receptionist Head of DE&I Human Resources Manager HR Business Partner Human Resources Generalist Human Resources Assistant HRIS Manager HRIS Administrator **Recruiting Manager** Recruiter Employee Relations Manager Employee Relations Specialist Compensation Director/Manager Sr. Compensation Analyst Compensation Analyst Benefits Manager Benefits Specialist Payroll Manager Payroll Specialist/Clerk Training Officer

Training Specialist Marketing Manager Product Manager Digital Channels Product Manager Market Researcher Data Analyst/Specialist Marketing Specialist/Coordinator Social Media Specialist Purchasing Manager Purchasing Assistant/Clerk Head of Facilities Facilities Manager Facilities Supervisor Facilities Assistant/Custodian Sr. Risk Manager Risk Manager Sr. Risk Analyst Risk Analyst Sr. Compliance Officer Compliance Officer Compliance Specialist CRA Officer Management Trainee Quality Control Specialist Sr. Bank Secrecy Act (BSA) Officer Bank Secrecy Act (BSA) Officer Sr. Bank Secrecy Act (BSA) Analyst Bank Secrecy Act (BSA) Analyst Program/Project Management

Investment / Wealth Management

Top Wealth Management Executive Personal Investment Sales Officer (non-commissioned) Personal Investment Sales Officer (commissioned) Private Banking Officer Financial Planner Sr. Portfolio Manager Portfolio Manager Jr. Portfolio Manager

Finance

Top Bank Investment Executive Bank Investment Portfolio Manager Treasurer Treasury Operations Manager Tax Manager Sr. Finance Manager Finance Manager Sr. Financial Analyst Financial Analyst Controller Assistant Controller Accounting Manager Accounting Supervisor Sr. Staff Accountant Staff Accountant Acctg/Bookkeeping Clerk II Acctg/Bookkeeping Clerk I Bookkeeping Generalist

Audit

Sr. Audit Manager Audit Manager Sr. Staff Auditor Staff Auditor Audit Assistant

Business Banking

Top Business Banking Officer Business Banking Business Development Officer Sr. Business Banking Officer Business Banking Officer Community Relations Officer SBA Loan Manager SBA Loan Officer SBA Loan Officer SBA Loan Processor I/Closer SBA Loan Processor I/Closer SBA Credit Analyst SBA Underwriter SBA Processing Team Leader

Trust

Top Trust Executive Sr. Trust Officer Trust Officer Trust Operations Manager Trust New Business Officer Trust Administrator Trust Department Assistant

Operations

Head of Operations Head of Cash Management / Treasury Management Head of Digital/Electronic Banking Operations/Services Manager - Centralized Group Operations Manager



Job Positions (contd.)

Operations (contd.)

Operations Officer Operations Supervisor Utility Representative Sr. Operations Coordinator **Operations** Coordinator Security Officer Fraud Specialist Cash Management / Treasury Management Officer/Manager Cash Management / Treasury Management Officer Cash Management / Treasury Management Representative Retirement Plans Manager **IRA** Specialist Retirement Plans Coordinator/Clerk Digital/Electronic Banking Officer Digital/Electronic Banking Specialist ATM Supervisor ATM Coordinator/Clerk Document Imaging Coordinator Image Processor Proof Operator Wire Transfer Clerk Mail Clerk/Courier Courier

Retail

Top Retail Banking Officer/Manager Group Branch Administrator Regional Branch Manager

Branch Manager / Retail

Branch Manager III a Branch Manager III b Branch Manager II a Branch Manager II b Branch Manager I a Branch Manager I b Branch / Sales Center Manager - New Market Assistant Branch Manager III Assistant Branch Manager II Assistant Branch Manager I High School Branch Manager Universal Banker I Universal Banker II Universal Banker III Universal Banker IV Sr. Personal Banker

Personal Banker Head Teller Sr Teller Teller – Standard Vault Teller Sr. Teller/Customer Service Representative Teller/Customer Service Representative Interactive Banking Machine (ITM) Specialist Retail Sales Manager Retail Manager/Customer Service Manager III Retail Manager/Customer Service Manager II Retail Manager/Customer Service Manager I Deposit Relationship Manager Deposit Relationship Officer Branch Operations Officer/Supervisor III Branch Operations Officer/Supervisor II Branch Operations Officer/Supervisor I Assistant Branch Operations Officer/ Supervisor Call Center Manager Call Center Supervisor Call Center Specialist Call Center CSR Safe Deposit Attendant

Lending

Top Residential Mortgage Lending Executive Residential Mortgage Loan Officer II (non-commissioned) Residential Mortgage Loan Officer I (non-commissioned) Mortgage Loan Officer (commissioned) Mortgage Loan Originator (in-house/ non-commissioned) Mortgage Operations Manager Mortgage Underwriter/Processor Mortgage Loan Processor Mortgage Closing Coordinator Sr. Underwriter (residential lending) Underwriter (residential lending) Top Consumer Lending Executive Sr. Consumer Loan Officer Consumer Loan Officer Consumer Loan Administrator/Processor Sr. Loan Processor Loan Processor Sr. Mortgage/Consumer Credit Analyst Mortgage/Consumer Credit Analyst Jr. Mortgage/Consumer Credit Analyst Indirect Lending Officer

Sr. Underwriter (commercial/industrial lending) Sr. Underwriter (commercial real estate lending) Sr. Commercial Underwriter Default Underwriter (commercial/industrial lending) Underwriter (commercial real estate lending) Underwriter Default Commercial Underwriting Manager Regional Commercial Lending Executive Commercial Team Leader Sr. Commercial Loan Officer/Relationship Manager (commercial/industrial) Sr. Commercial Loan Officer/Relationship

Manager (commercial real estate) Sr. Commercial Loan Officer/Relationship Manager Default

Commercial Loan Officer/Relationship Manager (commercial/industrial)

Commercial Loan Officer/Relationship Manager (commercial real estate)

Commercial Loan Officer/Relationship Manager Default

Jr. Commercial Loan Officer/Relationship Manager (commercial/industrial)

Jr. Commercial Loan Officer/Relationship Manager (commercial real estate)

Jr. Commercial Loan Officer/Relationship Manager Default

Sr. Commercial Credit Analyst

Commercial Credit Analyst

Sr. Commercial Loan Portfolio Manager

Commercial Loan Portfolio Manager

Jr. Commercial Loan Portfolio Manager Commercial/Construction Loan Officer

Sr. Commercial Loan Processor

Commercial Loan Processor

Top Asset-based Lending

Commercial Loan Administrator

Commercial Loan Servicer Sr. Note/Loan Service Department Manager Note/Loan Service Department Manager

Note/Loan Documentation Officer/ Supervisor

Note/Documentation Specialist

Note/Loan Servicing Clerk

Loan Servicing Officer

Loan Servicing Supervisor

Loan Servicing Clerk

Lending Sales Manager (Business Development/non-commissioned) Business Development Officer Loan Review Officer

Loan Review Administrator



Job Positions (contd.)

Lending (cont'd)

Sr. Credit Officer Credit Officer Credit Operations Manager Collections Officer/Manager Collector II Collector I Special Assets Manager Special Assets Officer Appraisal Manager Staff Appraiser Lending Generalist Secondary Market Officer Secondary Market Specialist/Coordinator Investor Reporting Specialist Trade Finance Manager Trade Finance Assistant Collateral Valuation Specialist

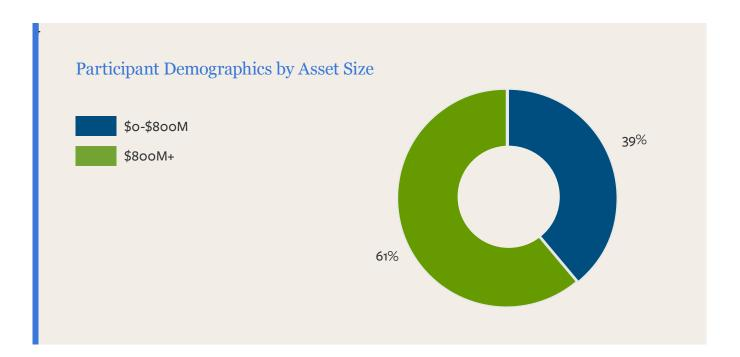
Technology

MIS Manager Systems Officer Sr. IT Manager IT Manager Information Security Administrator Applications Programmer/Analyst Database Analysis Technical Program/Project Management Core System Manager Sr. Technology Generalist Technology Generalist Network Manager Network Specialist Information Technology Security Officer Systems Analyst Business Systems Analyst Information Technology Compliance Analyst Online/Mobile Banking Manager Digital Marketing Manager Help Desk Specialist Computer Operator

Credible

Who Participates?

Join 36 institutions who rely on our in-depth data to make critical compensation decisions. Our participants represent financial institutions in North Carolina and South Carolina.



2024 List of Participants (alphabetical order)

1st Federal Savings Bank of SCFirst FAgFirst Farm Credit BankFirst NAmerican Bank (NC)FoundBank of ClarendonHomeBank of Oak RidgeKS BarBank of the LowcountryLifeStoBank of Travelers RestLocal GCarolinas Telco Federal Credit UnionM&F ECarter Bank & TrustNew PFirst Bancorp (NC)PalmeFirst Carolina BankPeopleFirst Community Bank (SC)Primis

First Federal Bank (FL) First National Bank of South Carolina Founders Credit Union HomeTrust Bank KS Bank, Inc. LifeStore Bank Local Government Federal Credit Union M&F Bank New Peoples Bank Palmetto State Bank Peoples Bank (NC) Primis Bank Security Federal Bank Skyline National Bank Southern Bank State Employees' Credit Union The Bank of South Carolina The Citizens Bank (SC) The Conway National Bank The Fidelity Bank (NC) TowneBank Triad Business Bank Truliant Federal Credit Union Uwharrie Bank

If you are a community bank or credit union we strongly encourage your participation to increase the depth of the survey data while providing you with key insights into compensation trends in your region.



Customized

Looking for a snapshot into the pay practices of your peers? Look no further than our comprehensive and objective compensation report.

Flexible Report Formats

Survey results are easily downloaded from the Pearl Meyer survey client website and available in PDF and Excel. Data in excel gives you the ability to isolate key data points and identify salary trends.

Variables	Excel	PDF & Excel	Variables	Excel	PDF & Excel
Number of Institutions		✓	Average Award Excl \$0 Awards		✓ (% ^{tile} in Excel)
Total Number of Incumbents		~	Average STI Excl \$0 Awards as % of Base		✓ (% ^{tile} in Excel)
Average Asset Size		~	Target Bonus Award, % Base		✓ (% ^{tile} in Excel)
Median Asset Size		~	Number of Incumbents Reporting Target	1	~
Closeness of Match		~	Average Total Target Cash Compensation Total Cash Compensation:	~	✓ (90 th is in
Base Salary: Average Salary Range Min/Mid/Max		1	Average Total Cash Compensation		Excel only)
Hourly Average Salary Range Min/Mid/Max	1		(25 th , 50 th , 75 th , and 90 th Percentiles)		Excerting
Number of Incumbents Non Bonus Eligible	1		Long-Term Incentives:		
•	× .				1
Average Base Salary Non Bonus Eligible	×		Percent Eligible for LTI		×
Hourly Average Base Salary Non Bonus Eligible	~		Percent Receiving LTI		~
Number of Incumbents Bonus Eligible	~		LTI Award Value All Forms Incl 0	~	
Average Base Salary Bonus Eligible	~		LTI Award Value All Forms Excl 0	✓ (% ^{tile} in Excel)	
Hourly Average Base Salary Bonus Eligible	~		LTI Value as % of Base Excl 0	~	
Number of Incumbents Public Institutions		\checkmark	Option Value Excl 0	~	
Average Base Salary Public Institutions		\checkmark	RS Value Excl 0	~	
Hourly Average Base Salary Public Institutions	~		All Other Value Excl 0	\checkmark	
Number of Incumbents Private Institutions		✓	Total Compensation:		
Average Base Salary Private Institutions		\checkmark	Total Target Compensation	✓ (% ^{tile} in Excel)	
Hourly Average Base Salary Private Institutions	~		Total Direct Compensation	✓ (% ^{tile} in Excel)	
Average Base Salary All Incumbents		✓ (90 th is in Excel only)	Rewards:		
(25th, 50th, 75th, and 90th Percentiles)			Stock Options (ISO and NQSO)	×	
Hourly Average Base Salary All Incumbents	~		Stock Appreciation Rights (SARS)	~	
(25th, 50th, 75th, and 90th Percentiles)			Restricted Stock Plan	~	
Short-Term Incentives:			Phantom Synthetic Stock Plan	~	
Percent Eligible for STI		×	Cash	\checkmark	
Percent Receiving STI		~	Other Long Term Incentives	~	

All of this provides you with the most accurate, affordable, reliable data that you can use to attract and retain your most important, and often most expensive, asset.

Survey Dates

Data Effective Date: 4/1/2025 Submission Due Date: 5/23/2025 Survey Results Published: Week of 8/11/2025



Contact Us

To learn more about our Banks of the Carolinas Banking Compensation Survey or to participate, please contact the survey group at <u>survey@pearlmeyer.com</u>.

You will be assigned a dedicated account manager who will be available to walk you through the survey submission process, making it easy to integrate and match your information with our database. Our account managers have several years of survey experience, ensuring you the highest level of data quality and integrity.

Your account manager will email you a link to the submission materials, your log-in credentials, and instructions on how to complete and return your survey data.

By email:

survey@pearlmeyer.com or rhonda.snyder@pearlmeyer.com.

By phone:

ask for the survey group from our general number 508-460-9600 or Rhonda Snyder, Senior Survey Account Manager at 984-258-2409.



Rebecca Toman Vice President, Survey Business Unit



Nana Adu Associate Account Manager



Dan Besser Senior Survey Account Manager



Matt Donahue Survey Account Manager



Jordan Gagnon Survey Project Manager



Andrew Guigno Survey Operations Manager



Benji Sheiffer Survey Account Manager



Rhonda Snyder Senior Survey Account Manager



Veronika Valcheva Survey Account Manager

Why Pearl Meyer Surveys?

Our Commitment to Quality

We are committed to providing you the highest standard of quality reporting. Our rigorous quality assurance process includes:

- + Review of quality assurance reports to help clarify input and identify discrepancies.
- + Thorough cross check of data; comparison to previous years' data; and identification of data outliers.

Secure Data Submission and Confidentiality

The survey is administered using an excel template for the collection of incumbent job data and a secure online questionnaire for policies and practices data. Cyber security is a top priority for all banks, and you can have peace of mind knowing that our secure system ensures that your data will be uploaded into a safe environment and remain confidential.

Concerned about the confidentiality of your data and how it's shared in the survey results report?

- + All data is reported in summary form only.
- + No data is reported for any job at any level where there are less than four institutions matching.
- + No institutions data will represent more than a 25% weighting for any job.

You May Also Be Interested In

Pearl Meyer has a suite of banking surveys in addition to our Banks of the Carolinas Survey.

State Reports

- + Alabama
- + California
- + Connecticut
- + Florida
- + Georgia
- + Massachusetts
- + New York
- + Ohio
- + Texas
- + Virginia

Regional reports

- + Northeast (MA, RI, CT, ME, VT, NH, and NY)
- + Northern New England (NH, ME, VT)
- + Banks of the Carolinas
- South Atlantic
 (AL, VA, NC, SC, GA, and FL)

National Report (U.S. based)

Banking Board of Director Survey

Banking Benefits and Human Resources Policies Survey



About Pearl Meyer

Pearl Meyer is the leading advisor to boards and senior management helping organizations build, develop, and reward great leadership teams that drive long-term success. Our strategy-driven compensation and leadership consulting services act as powerful catalysts for value creation and competitive advantage by addressing the critical links between people and outcomes. Our clients stand at the forefront of their industries and range from emerging high-growth, not-for-profit, and private organizations to the Fortune 500.

About Pearl Meyer's Banking Compensation Consulting

Pearl Meyer's National Banking Team has in-depth and diverse experience, based on long-term client relationships. We understand the business, regulatory and talent challenges of the industry and the ways in which compensation can play a role.

Our work starts by studying your institution's business strategy, leadership approach, and ownership structure. We take the time to listen to your compensation objectives and desired outcomes. Risk mitigation, regulatory compliance and governance are built into the design process. We use this process with the intent of developing compensation plans that achieve results and create a competitive advantage for your business.

Pearl Meyer's Banking Survey Suite

pearlmeyer.com/salary-surveys/salary-survey-portfolio/banking

Pearl Meyer has been managing surveys specific to the banking industry for 25 years. Using the most advanced programming and algorithms to ensure confidentiality and accuracy, the banking survey suite includes the Banking Compensation Survey, the Banking Benefits and Human Resources Policies Survey, and the Banking Board of Directors' Survey.

- + Banking Compensation Survey data can be obtained in the following ways to offer you the most relevant targeted and industry-wide data:
 - + Single state reports for Alabama, California, Connecticut, Florida, Georgia, Massachusetts, New York, Ohio, Texas and Virginia.
 - + Regional report for the Northeast (that includes, MA, RI, CT, ME, VT, NH, and NY), and a regional report for the Northern New England (that includes NH, ME, VT), the Banks of the Carolinas, and the South Atlantic Region (that includes AL, VA, NC, SC, GA, and FL).
 - + National banking report that offers compensation information from banks throughout the country.
- Banking Board of Director Survey provides the most relevant information available on board of directors' compensation and governance practices.
- + Banking Benefits and Human Resources Policies Survey is the definitive source for the most current information on benefits programs and human resources policies including PTO programs, health and dental insurance, flexible spending accounts, and short- and long-term disability plans.

pearlmeyer.com

pearlmeyer.com/banking

+	+	+	+	+	+	+	+	+	+	+	+	+	+	+	+	+	+	+
+	+	+	+	+	+	+	+	+	+	+	+	+	+					
		+	+	+	+	+	+	+	+	+	+	+						
		+	+	+	+	+	+	+	+	+	+	+						
+	+	+	+	+	+	+	+	+	+	+	+	+	+					
+	+	+	+	+	+	+	+	+	+	+	+	+	+	+	+	+	+	+
+	+	+	+	+	+	+	+	+	+	+	+	+	+	+	+	+	+	+
+	+	+	+	+	+	+	+	+	+	+	+	+	+	+	+	+	+	+
+	+	+	+	+	+	+	+	+	+	+	+	+	+	+	+	+	+	+
+	+	+	+	+	+	+	+	+	+	+	+	+	+	+	+	+	+	+
+	+	+	+	+	+	+	+	+	+	+	+	+	+	+	+	+	+	+
+	+	+	+	+	+	+	+	+	+	+	+	+	+	+	+	+	+	+
+	+	+	+	+	+	+	+	+	+	+	+	+	+	+	+	+	+	+
+	+	+	+	+	+	+	+	+	+	+	+	+	+	+	+	+	+	+
+	+	+	+	+	+	+	+	+	+	+	+	+	+	+	+	+	+	+
+	+	+	+	+	+	+	+	+	+	+	+	+	+	+	+	+	+	+
+	+	+	+	+	+	+	+	+	+	+	+	+	+	+	+	+	+	+
+	+	+	+	+	+	+	+	+	+	+	+	+	+	+	+	+	+	+
+	+	+	+	+	+	+	+	+	+	+	+	+	+	+	+	+	+	+
+	+	+	+	+	+	+	+	+	+	+	+	+	+	+	+	+	+	+
+	+	+	+	+	+	+	+	+	+	+	+	+	+	+	+	+	+	+
+	+	+	+	+	+	+	+	+	+	+	+	+	+					
		+	+	+	+	+	+	+	+	+	+	+						
		+	+	+	+	+	+	+	+	+	+	+						

For more information on Pearl Meyer, visit us at www.pearlmeyer.com or contact us at (212) 644-2300.

Pearl Meyer pearlmeyer.com

©2025 Pearl Meyer & Partners, LLC. All Rights Reserved.