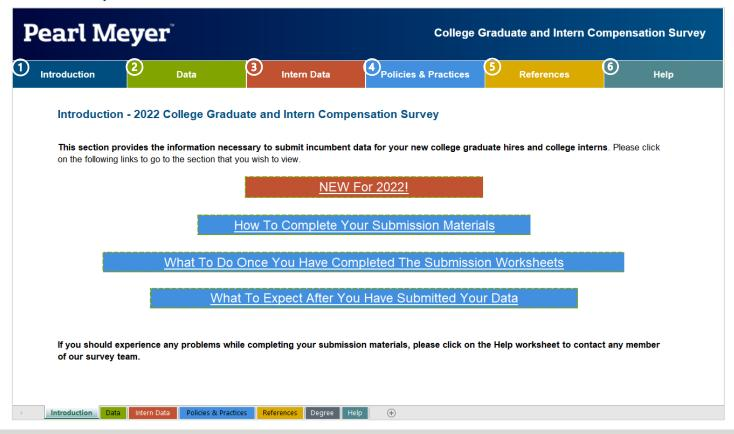
Pearl Meyer

Pearl Meyer's participant and input material are clear and easy to understand. Below are examples from a job data submission worksheet and online policies and practices questionnaire.

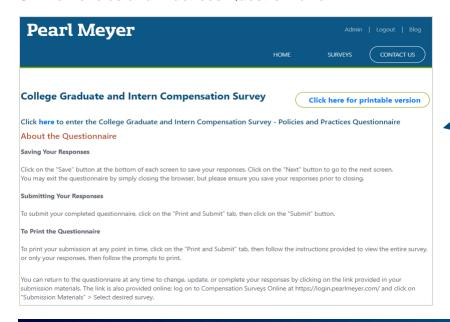
Input Materials: Excel Input Form

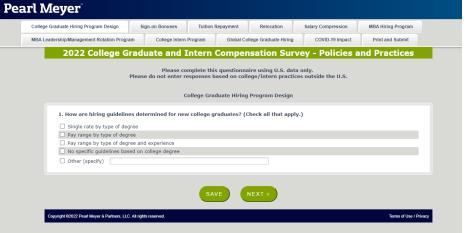


- 1. Introduction: General information about the survey process
- 2. Data: Pre-formatted worksheet used to collect pay information on each matched incumbent
- 3. Intern Data: Pre-formatted worksheet used to collect pay information on each matched intern incumbent
- 4. Policies & Practices: Contains a link to the online practices questionnaire
- 5. References: Job Descriptions and detailed definitions of each variable included in the "Data" Worksheet
- 6. Help: Pearl Meyer Survey Team Contact Information

Pearl Meyer

Online Policies and Practices Questionnaire





Introduction Page

The introduction page contains guidance on how to save and submit responses.

The questionnaire allows the user to exit and return multiple times to the place where they left off to complete the submission.

Policies and Practices Questionnaire

Tabs – The questionnaire contains tabs to help you easily navigate through the survey.